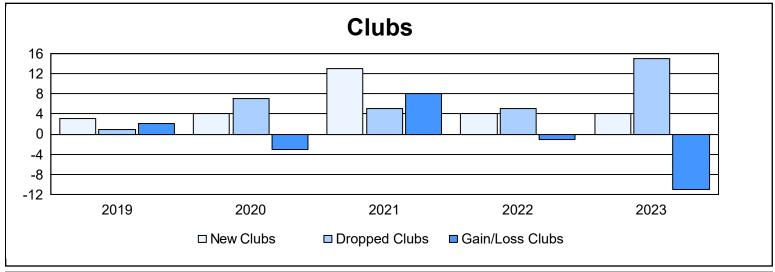
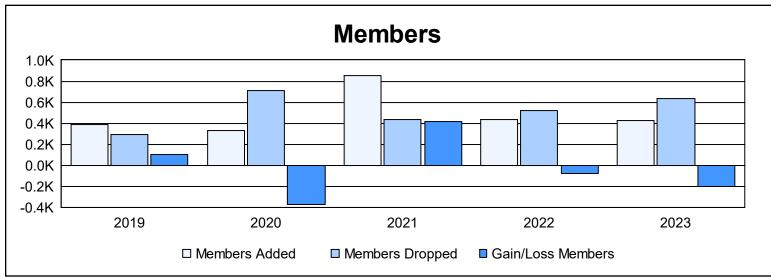
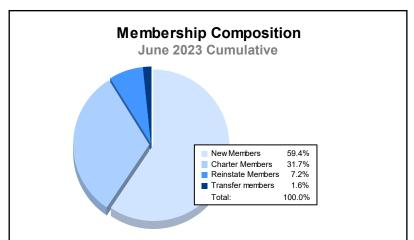
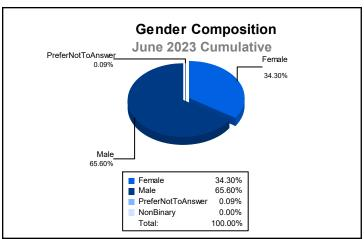
District 322C2 As of June 2023 Cumulative

Year	New Clubs	Dropped Clubs	Gain/ Loss Clubs	New Members	Charter Members	Reinstate Members	Transfer Members	Total Member Added	Total Members Dropped	Gain/ Loss Members
2018-2019	3	1	2	260	95	31	1	387	288	99
2019-2020	4	7	-3	107	130	91	1	329	706	-377
2020-2021	13	5	8	388	313	136	13	850	430	420
2021-2022	4	5	-1	294	102	38	0	434	516	-82
2022-2023	4	15	-11	255	136	31	7	429	632	-203
Average	6	7	-1	261	155	65	4	486	514	-29









MBR0065 Page 2 of 2 9/8/2023 4:11:55PM